# UNITED STATES SECURITIES AND EXCHANGE COMMISSION

Washington, D.C. 20549

#### FORM 8-K

# CURRENT REPORT Pursuant to Section 13 OR 15(d) of The Securities Exchange Act of 1934

Date of Report (Date of earliest event reported) May 5, 2008

#### Comfort Systems USA, Inc.

(Exact name of registrant as specified in its charter)

Delaware1-1301176-0526487(State or other jurisdiction<br/>of incorporation)(Commission<br/>File Number)(IRS Employer<br/>Identification No.)

777 Post Oak Boulevard, Suite 500
Houston, Texas
(Address of principal executive offices)

**77056** (Zip Code)

Registrant's telephone number, including area code (713) 830-9600

(Former name or former address, if changed since last report.)

Check the appropriate box below if the Form 8-K filing is intended to simultaneously satisfy the filing obligation of the registrant under any of the following provisions:

- o Written communications pursuant to Rule 425 under the Securities Act (17 CFR 230.425)
- o Soliciting material pursuant to Rule 14a-12 under the Exchange Act (17 CFR 240.14a-12)
- o Pre-commencement communications pursuant to Rule 14d-2(b) under the Exchange Act (17 CFR 240.14d-2(b))
- o Pre-commencement communications pursuant to Rule 13e-4(c) under the Exchange Act (17 CFR 240.13e-4(c))

#### ITEM 7.01 REGULATION FD DISCLOSURE.

On the 5<sup>th</sup> day of May, 2008, Comfort Systems USA, Inc., a Delaware corporation (the "Company"), a leading provider of commercial/industrial heating, ventilation and air conditioning services, posted to the "Investor" section of its Internet website (www.comfortsystemsusa.com) an investor presentation slideshow. The Company intends to use this presentation in making presentations to analysts, potential investors, and other interested parties.

The information included in the investor presentation includes financial information determined by methods other than in accordance with accounting principles generally accepted in the United States of America ("GAAP"). The Company's management uses these non-GAAP measures in its analysis of the Company's performance. The Company believes that the presentation of certain non-GAAP measures provides useful supplemental information that is essential to a proper understanding of the operating results of the Company's core businesses. These non-GAAP disclosures should not be viewed as a substitute for operating results determined in accordance with GAAP, nor are they necessarily comparable to non-GAAP performance measures that may be presented by other companies.

The information in this Form 8-K being furnished under Item 7.01 shall not be deemed to be "filed" for the purposes of Section 18 of the Securities and Exchange Act of 1934 (the "Exchange Act"), or otherwise subject to the liabilities of such section, nor shall such information be deemed incorporated by reference in any filing under the Securities Act of 1933 or the Exchange Act, except as shall be expressly set forth by specific reference in such a filing. The investor presentation contains forward-looking statements within the meaning of the Private Securities Litigation Reform Act of 1995. These statements are based on the Company's expectations and involve risks and uncertainties that could cause the Company's actual results to differ materially from those set forth in the statements. These risks are discussed in the Company's filings with the Securities and Exchange Commission, including an extensive discussion of these risks in the Company's Annual Report on Form 10-K for the year ended December 31, 2007.

A copy of the presentation is furnished herewith as Exhibit 99.1

#### Item 9.01 Financial Statements and Exhibits

The following Exhibits are included herein:

Exhibit 99.1 Slideshow presentation dated May 5, 2008.

#### **SIGNATURES**

Pursuant to the requirements of the Securities Exchange Act of 1934, the Registrant has duly caused this report to be signed on its behalf by the undersigned hereunto duly authorized.

COMFORT SYSTEMS USA, INC.

By:

/s/ Trent T. McKenna

Trent T. McKenna

Vice President and General Counsel

Date: May 6, 2008

2

#### EXHIBIT INDEX

Exhibit Number	Exhibit Title or Description		
99.1	Slideshow presentation dated May 5, 2008.		
		3	

# Quality People. Building Solutions.





#### Safe Harbor Statement



This presentation contains "forward-looking statements" within the meaning of the Private Securities Litigation Reform Act of 1995. These statements are based on the current plans and expectations of Comfort Systems USA, Inc. and involve risks and uncertainties that could cause actual future activities and results of operations to be materially different from those set forth in the forward-looking statements. Important factors that could cause actual results to differ include, among others, national or regional weakness in non-residential construction activity, difficulty in obtaining or increased costs associated with bonding, shortages of labor and specialty building materials, the use of incorrect estimates for bidding a fixed price contract, undertaking contractual commitments that exceed our labor resources, retention of key management, the Company's backlog failing to translate into actual revenue or profits, errors in the Company's percentage of completion method of accounting, the result of competition in the Company's markets, seasonal fluctuations in the demand for HVAC systems, the imposition of past and future liability from environmental, safety, and health regulations including the inherent risk associated with self-insurance, adverse litigation results and other risks detailed in the Company's reports filed with the Securities and Exchange Commission. Important factors that could cause actual results to differ are discussed under "Item 1A. Company Risk Factors" in the Company's Annual Report on Form 10-K for the year ended December 31, 2007. These forward-looking statements speak only as of the date of this filing. Comfort Systems USA, Inc. expressly disclaims any obligation or undertaking to release publicly any updates or revisions to any forward-looking statement contained herein to reflect any change in Comfort Systems USA, Inc.'s expectations with regard thereto or any change in events, conditions or circumstances on which any such statement is based.

#### Vision

To be the nation's premier

HVAC and mechanical

systems installation

and services provider.







To provide the best value HVAC and mechanical systems installation and service, principally in the mid-market commercial, industrial, and institutional sectors, while caring for our customers, employees and the environment and realizing superior returns for our stockholders.

## Values

- Act with honesty and integrity.
- Show respect for all stakeholders.
- Exceed customer expectations.
- Seek "win-win" solutions.
- Demonstrate spirit, drive, and teamwork.
- Pursue innovation.
- Achieve premier safety performance.
- Commit to energy efficiency.
- Communicate openly....and often.
- Impact our communities positively.





# Comfort Systems USA

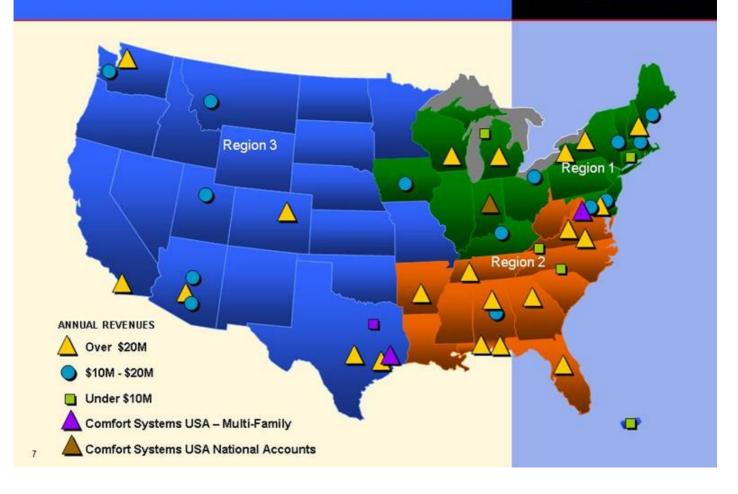
COMFORT USA.

- National
- Commercial, Industrial, Institutional
- HVAC/Piping/Plumbing
- Strong balance sheet
- Substantial continuing growth
- 59% new construction; 41% service, repair, retrofit
- Revenue run rate \$1.2 billion




# **Comfort Today**





## What We Do

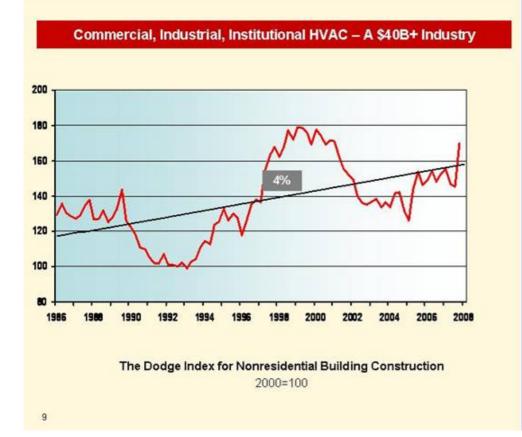




Quality
People.
Building
Solutions.



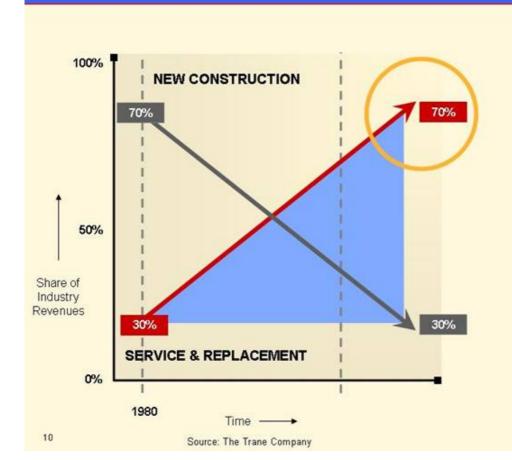
# Long Term Industry Growth



#### DRIVERS

- Building comfort a "necessity"
- Mechanical equipment requires service, repair, replacement
- Increasing technical content and building automation
- Energy efficiency and IAQ emerging
- Outsourcing

# Industry Trend Toward Service & Replacement (Recurring Revenue)

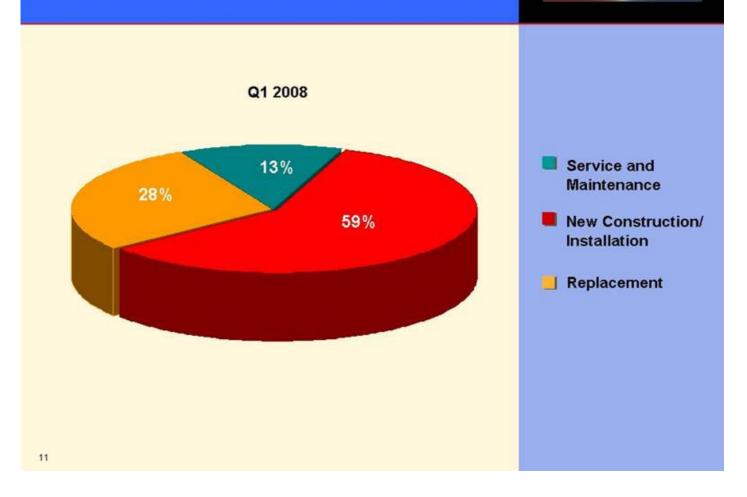


# COMFORT USA.

- 5+ million commercial buildings (DOE)
- Recurring service
- 20 year replacement cycle
- "Inventory" of future business
- OEMs note significant deferred maintenance & replacement over recent years

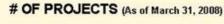
# Revenues by Activity





# Diverse Project Mix







#### Average Project Size \$450,000

# Average Project Length 6-9 months

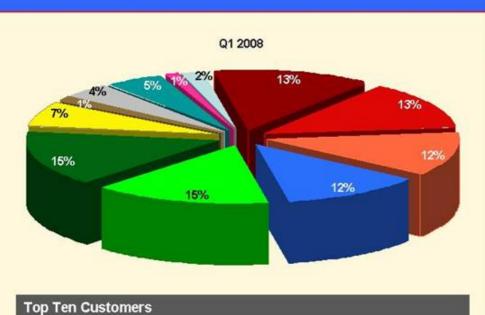
#### Value of Projects >\$1M

\$1,136.2M

#### Value of Projects <\$1M

\$723.8M

## Diverse End-Use Base



# COMFORT USA

#### Healthcare

#### Education

#### Government

#### Manufacturing

#### Office Building

#### Multi-Family

#### Retail/Restaurants

#### Distribution

#### Other

#### Lodging & Entertainment

#### Residential

#### Religious & Not-for-Profit

#### Top Ten Gustomers

- Served by 10 different Comfort operating units
- Largest customer = less than 4% of revenues

#### Diverse End-Use Base





Omni Orlando Resort at Championsgate Orlando, Florida



Navy Federal Credit Union Pensacola, Florida



University United Methodist Church Syracuse, New York



University Hospital Little Rock, Arkansas

# Competitive Advantages

- High quality operations
- Ability to leverage and proliferate technical expertise
- Ability to collaborate on large jobs and share labor
- Energy efficiency services
- National multi-location service capability
- Purchasing economics
- Bonding and insurance



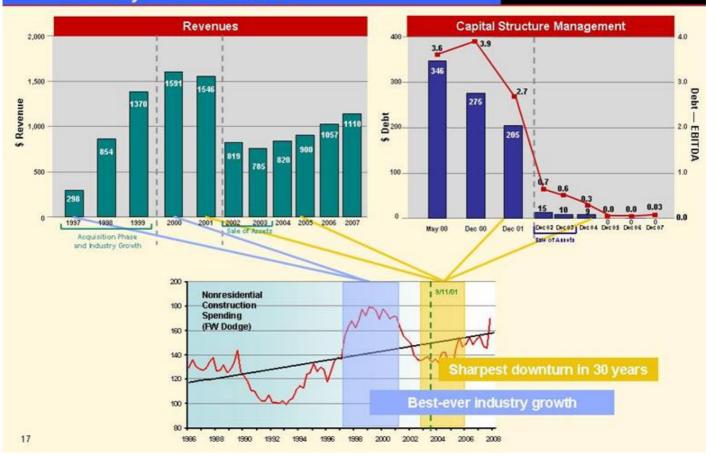
# Financial Overview

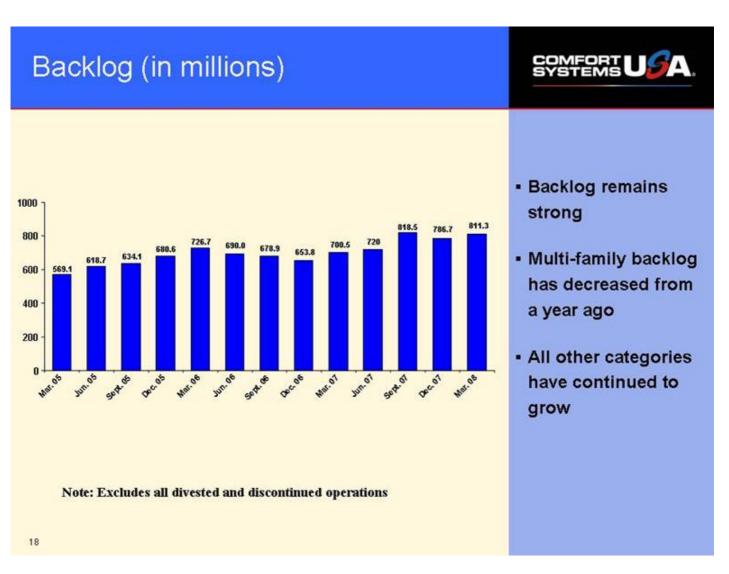






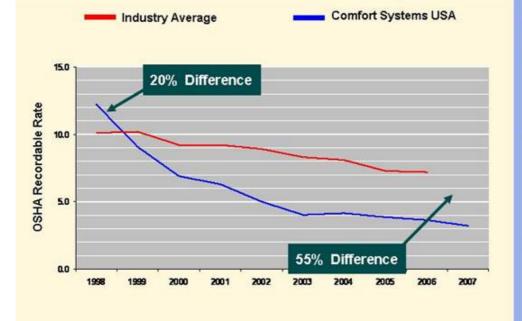
# History - Financial





# Safety





- Safe employees
- Valued by customers
- Lost time injury rate is 66% less than industry average
- Claims cost per payroll dollar down from 4.6% to 1.7%
- We can build a culture

Our safety record is no accident.

Code 20 1710 - Specialty Trades Contractors - HVAC and Plumbing & North American

Source: Bureau of Labor Statistics, Standard Industry Classification (SIC)

Industry Classification System (NAICS) Code 23822

# Financial Profile - Ongoing Operations

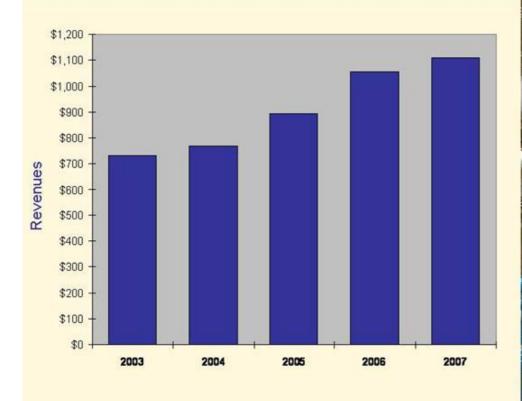


1	1Q		YTD 4Q	
08	07	07	06	
Revenues \$ 295.7	\$ 249.6	\$ 1,109.5	\$ 1,056.5	
Adjusted EBITDA\$ 15.3	\$ 3.7	\$ 56.8	\$ 49.6	
% Revenue 5.2%	1.5%	5.1%	4.7%	
Operating Income \$ 12.8	\$ 2.2	\$ 49.9	\$ 44.5	
% Revenue 4.3%	0.9%	4.5%	4.2%	
Net Income - Continuing Ops \$ 8.2	\$ 1.8	\$ 32.5	\$ 28.7	
% Revenue 2.8%	0.7%	2.9%	2.7%	
Diluted EPS - Continuing Ops \$ 0.20	\$ 0.04	\$ 0.79	\$ 0.70	
Free Cash Flow \$ (3.7)	\$ (15.3)	\$ 72.8	\$ 17.1	
Debt \$ 14.5	\$ 0.0			
Cash \$ 88.6	\$ 69.0			
Backlog \$ 811.3	\$ 700.5			

20

# Revenues

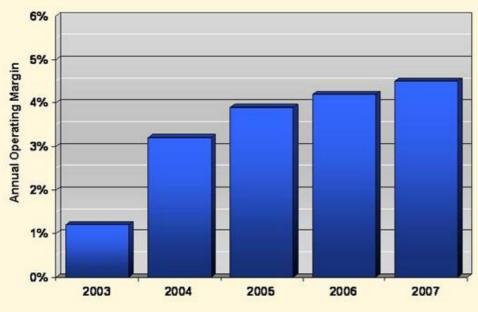


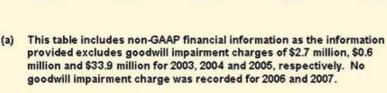




# Operating Margins (a)

# COMFORT USA.

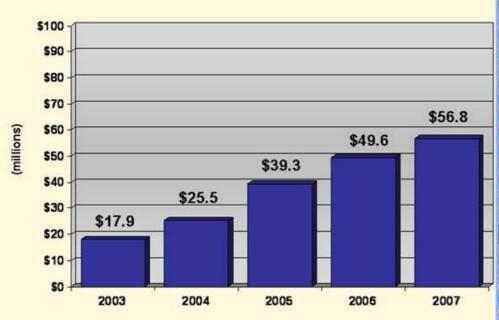






# Adjusted EBITDA – Continuing Operations







## Strong Cash Flows



(\$ in millions)	<u>2007</u>	2006	2005	
Funds From Operations (a)	\$ 83.6	\$ 24.7	\$37.4	
CapEx, Net (b)	(10.8)	(7.6)	(5.4)	
Free Cash Flow	\$ 72.8	\$ 17.1	\$ 32.0	

- (a) Funds From Operations is defined as net cash provided by operating activities adjusted by taxes paid related to the sale of businesses of \$7.0 million in 2006.
- (b) CAPEX, Net represents capital expenditures net of proceeds from the sale of assets

24

# Financial Strengths

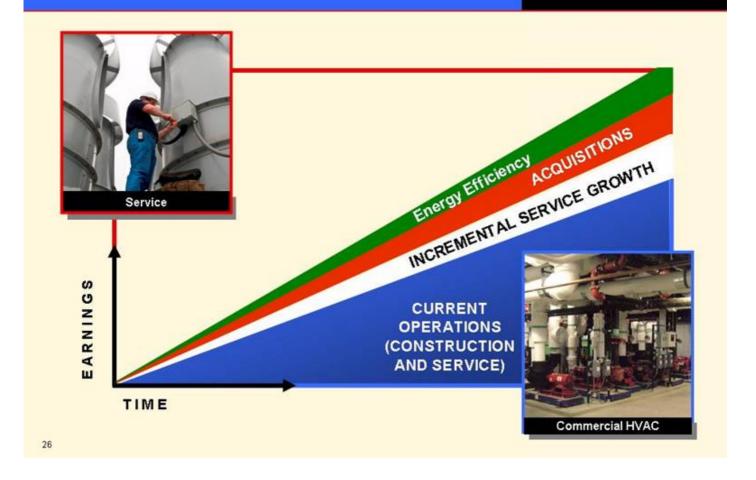
- Market share up revenue and profit performance better than industry
- Commitment to cost containment
- \$88.6 million cash at 3/31/08; substantial credit capacity if needed
- Positive free cash flow for nine calendar years





# Profile For Growth





# Operations

# COMFORT USA.

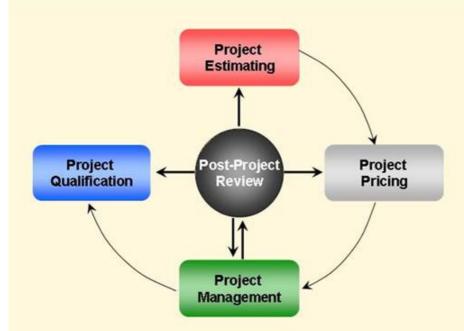
#### **Increase Productivity**

- Education
  - Leadership
  - Project Managers
  - Superintendents
  - Service Sales
  - Service Operations
  - Craft
- Best Practices
  - Project Management
  - Estimating
- Cooperation with suppliers
- Prefabrication
- New materials and methods



27

## Job Loop



We review projects and apply what we have learned to improve our performance.





# The only things that evolve by themselves in an organization are disorder, friction and malperformance.

## -Peter Drucker

29

#### Service

#### Increase Service\*

- Grow Maintenance Base
- Education
  - -Employees and Customers
- Higher margin opportunity
- Recurring revenue
- National accounts
- \$2.50+ of repair and replacement for every \$1.00 of maintenance
- Target Retrofit Projects
  - -Energy Efficiency
  - -IAO
- \* Maintenance, service, repair, retrofit



## **Select Customers**































































\*Trademarks and logos are the property of their respective owners.

## Energy Efficiency-Retrofitting HVAC



## Green not a "fad"

- Energy costs drive need for efficiency
- HVAC 30% 65 % electric usage
- Energy Star (Dept. of Energy/EPA) / LEED<sup>2</sup> (USGBC<sup>3</sup>)
- 2- 4 year pay outs depending on electric rates, usage, age
  - FMI projects \$21.2 MMM of new non-reconstruction in 2008 will use green building principles.
  - 2. Leadership Energy and Environmental Design
  - 3. United States Green Building Council

32

## Growth

#### Internal

- More of what we do best
- Service
- Energy efficiency

#### Step Out Growth

- Start ups in new geographies
- New locations for existing companies
- Techs "on their own"

#### Targeted acquisitions

 Best non-union HVAC oriented mechanical in new area



#### The Ideal Candidate



- \$20 million in revenue
- Construction and service
- In a growing market where we are not now
- Company that has performed well in the past and has continuing demonstrable upside
- Organizational structure capable of sustaining/improving the company
- Ownership/management that wants to stay on to operate company



34

## **Target Cities**



#### (Listed Alphabetically)

- Atlanta, GA (Service)
- Boise, ID
- Charleston, SC
- Columbia/Florence, SC
- Dallas/Fort Worth, TX
- El Paso, TX
- Ft. Lauderdale, FL
- Los Angeles, CA
- Nashville, TN

- Norfolk, VA
- Omaha, NE
- PA/NJ
- Portland, OR
- Richmond, VA
- San Antonio, TX
- Savannah, GA
- Spartanburg/Greenville, SC
- Tampa, FL

# Outlook



#### Long-Term

- \$40+ billion fragmented industry
- HVAC is a basic necessity
- Commercial construction continuing
- Growing installed base for recurring maintenance, service, repair and retrofit
- Scale opportunities service, purchasing, prefab, bonding, best practices
- Diverse customer base and geography
- Energy efficiency and IAQ
- Financially and operationally sound continuing to grow organically and by acquisition







37



Quality People. Building Solutions.

CONTACT:

Bill George

Executive Vice President and CFO 1-800-723-8431

bgeorge@comfortsystemsusa.com

www.comfortsystemsusa.com